A "STONE SET TECHNOLOGY" PRODUCT US PATENT NUMBER 6668584

UNILOCK

(THE ULTIMATE JEWELRY ELEMENT OF PERSONALIZATION)

UNILOCK "U" FLUSH INTO STERLING SILVER JEWELRY APPLICATION (3)

UNILOCK

(The Ultimate Jewelry Element of Personalization)

The "Unilock" as a gem carrier is a barrel shaped tube setting with pre-set gem stones, cabochons or diamonds; designed to be used without the use of solder or adhesives. The Unilock is applied over or into the jewelry at the end of the production cycle using an easy-snap® process with the benefit of delivering urgent last minute orders quickly. The Unilock is utilized by the retailer at their premises to personalize on the spot/over the counter sales of "Mother's Jewelry", names or initials, birthstone programs and gifts.

The Unilock setting is produced with a regular barrel, short barrel, straight tube or long barrel and is available in Sterling Silver, 10kt, 14kt, 18kt Gold. This combination of barrel and tube shapes gives the setting unlimited possibilities when installed on various products.



• <u>Metals</u>

GOLD	STAINLESS STEEL	CERAMIC	
STERLING SILVER	TITANIUM	TUNGSTEN	

Jewelry

CASTING	TURNED	HOLLOW		
STAMPED	ELECTROFORM	РНОТОЕТСН		

The advantage of the Unilock is that it simplifies the manufacturing process of the jewelry. It reduces overall cost, creates more flexible inventory-manufacturers can use their own stones; eliminates the need for a skilled jeweler and most importantly: utilizes unparalleled application technology never before available to the jewelry industry. Every gem set into the Unilock has all the desirable features that can be expected from the best stone setters in the industry. The precise positioning of the gem, the minimum amount of metal over the gem, together with the firmness of the stone in its seat; all finished with a mirror polish giving a consistent product appearance and quality. The Unilock is the ultimate, most advanced application system, to set gems into jewelry and gifts today. This application creates new marketing and sales opportunities for the entire industry.

UNILOCK APPLICATIONS:

- 1) Unilock "U" Flush into Gold Jewelry
- 2) Unilock "U" Flush into Cast Gold Jewelry

3) Unilock "U" Flush into Sterling Silver Jewelry

- 4) Unilock "U" Flush into Cast Sterling Silver Jewelry
- 5) Unilock "U" Flush into Stainless Steel Jewelry
- 6) Unilock "U" Flush into Titanium Jewelry
- 7) Unilock "U" Flush into Tungsten Jewelry
- 8) Unilock "U" Flush into Ceramic Jewelry
- 9) Unilock "U" Flush into Enamel Jewelry
- 10) Unilock "U" Flush or Above Pearl Jewelry
- 11) Unilock "U" Above Gold Jewelry
- 12) Unilock "U" Above Cast Gold Jewelry
- 13) Unilock "U" Above Sterling Silver Jewelry
- 14) Unilock "U" Above Cast Sterling Silver Jewelry
- 15) Unilock "U" Above Stainless Steel Jewelry
- 16) Unilock "U" Above Titanium Jewelry
- 17) Unilock "UZ" Above Thin Gold Stamping
- 18) Unilock "UX" Above Sterling Silver Tubing
- 19) Unilock "UX" Above Gold Filled Tubing
- 20) Unilock "UX" Above Hollow Gold
- 21) Unilock "UX" Above Sterling Silver Electroform
- 22) Unilock "UZ" Above Photo Etchings in Gold
- 23) Unilock "U" Flush or "UX" Above Soft & Flexible Materials
- 24) Unilock "U" Flush or Above Wood, Plastic, Composites etc.
- 25) Unilock "U" Flush or Above Aluminum Products


FOR ALL OTHER APPLICATIONS NOT LISTED ABOVE PLEASE SEND US A
SAMPLE TOGETHER WITH YOUR REQUIREMENTS AND OUR R&D DEPT WILL
PROVIDE A SET OF INSTRUCTIONS THAT WILL SUIT YOUR NEEDS.

<u>UNILOCK REGULAR TUBE</u> APPLICATION (3)



UNILOCK	REGULAR BARREL	TUBE	BEZE	\mathbf{L}
MODEL	TUBE DIAMETER	HEIGHT	DIAMETER	HEIGHT
U160	1.15mm	0.75mm	1.60mm	0.45mm
U190	1.50mm	0.85mm	1.90mm	0.60mm
U240	2.00mm	0.95mm	2.40mm	0.65mm
U290	2.30mm	1.10mm	2.90mm	0.75mm
U350	3.00mm	1.20mm	3.50mm	0.90mm
U420	3.30mm	1.40mm	4.20mm	1.10mm
U530	4.00mm	1.50mm	5.30mm	1.25mm
U630	5.10mm	1.55mm	6.30mm	1.60mm
U750	6.20mm	1.60mm	7.50mm	1.80mm

THE <u>UNILOCK PRESS</u> w/IMPACT TOOL, UNIVERSAL JIG BASE w/JIG SUPPORTS IS UTILIZED BY THE MANUFACTURER TO SIMPLIFY THE ASSEMBLY OF THE UNILOCK AT THE END OF THE PRODUCTION CYCLE.



THE <u>UNILOCK PRESS</u> w/IMPACT TOOL, UNIVERSAL JIG BASE w/JIG SUPPORTS IS UTILIZED BY THE RETAILER AT THEIR PREMISES FOR THE PERSONALIZATION OF ON THE SPOT/OVER THE COUNTER SALES OF JEWELRY AND GIFTS.

<u>UNILOCK FLUSH INTO STERLING SILVER JEWELRY</u> APPLICATION (3)

For the Unilock to sit flush inside the jewelry a two step hole has to be created. The use of a two step drill (USD) is recommended to make this two step hole. Precise and centered drilling equipment allows a one stage direct penetration versus two stage drilling performed at the bench by a jeweler using flexible shaft drilling equipment.

- Use of *Precise and Centered Drilling Equipment* refer to instructions Page 7
- Use of *Flexible Shaft Drilling Equipment* refer to instructions Page 8



CUSTOMER GEM-STONES USABLE IN UNILOCK

MODEL	STONE RANGE	OPTIMAL SIZES
U160	1.00 mm - 1.30 mm	1.20mm – 1.30mm
U190	1.40 mm - 1.65 mm	1.45 mm - 1.55 mm
U240	1.70 mm - 2.10 mm	1.90 mm - 2.00 mm
U290	2.15mm $- 2.55$ mm	2.40 mm - 2.50 mm
U350	2.60 mm - 3.05 mm	2.95 mm - 3.05 mm
U420	3.10 mm - 3.75 mm	3.45 mm - 3.65 mm
U530	3.80mm -4.70 mm	4.00 mm - 4.25 mm
U630	4.75mm-5.80mm	4.90 mm - 5.40 mm
U750	5.90 mm - 6.80 mm	6.00mm - 6.50mm

The "optimal sizes" are ideal for the Unilock, both for the cosmetic appearance as well as the minimum amount of metal over the gem.

<u>UNILOCK FLUSH INTO STERLING SILVER JEWELRY</u> APPLICATION (3)

PRECISE AND CENTERED DRILLING EQUIPMENT

WITH DIRECT PENETRATION USING THE UNILOCK STEP DRILL (USD)

FOR <u>UNILOCK</u> USE <u>MODEL</u> AT <u>RPM</u> PENETRATION OF THE <u>LARGE Ø DEPTH</u>

U160	USD160	3000		0.35mm
U190	USD190	3000		0.45mm
U240	USD240	3000		0.55mm
U290	USD290	2000	7.7	0.65mm
U350	USD350	2000	4 1	0.75mm
U420	USD420	2000		0.90mm
U530	USD530	1000		1.05mm
U630	USD630	1000		1.25mm
U750	USD750	1000		1.55mm

PHYSICAL DIMENSIONS OF THE UNILOCK STEP DRILLS (USD):

MODEL	SMALL DIAMETER	LARGE DIAMETER
USD160	1.13mm	1.65mm
USD190	1.47mm	1.95mm
USD240	1.95mm	2.45mm
USD290	2.25mm	2.95mm
USD350	2.95mm	3.55mm
USD420	3.25mm	4.25mm
USD530	3.95mm	5.35mm
USD630	5.05mm	6.35mm
USD750	6.15mm	7.55mm

Once the hole has been made the Unilock is ready to be easily snapped into the jewelry

See Page 9

UNILOCK FLUSH INTO STERLING SILVER JEWELRY APPLICATION (3)

TO CREATE A TWO STEP HOLE USING *FLEXIBLE SHAFT DRILLING EQUIPMENT*WE RECOMMEND TO FIRST DRILL THE JEWELRY WITH A CENTER DRILL IN
ORDER TO HAVE A GUIDE FOR THE UNILOCK TWO STEP DRILL (USD):

<u>UNILOCK</u>	CENTER DRILL	<u>RPM</u> SPEED	MODEL	RPM SPEED
U160	1.00mm	4000	USD160	3000
U190			USD190	3000
U240			USD240	3000
U290			USD290	2000
U350			USD350	2000
U420			USD420	2000
U530			USD530	1000
U630			USD630	1000
U750	44	44	USD750	1000





To penetrate to the right depth, a tube of urethane can be used as a spacer between the chuck and the jewelry leaving exposed only the desired portion of the drill.

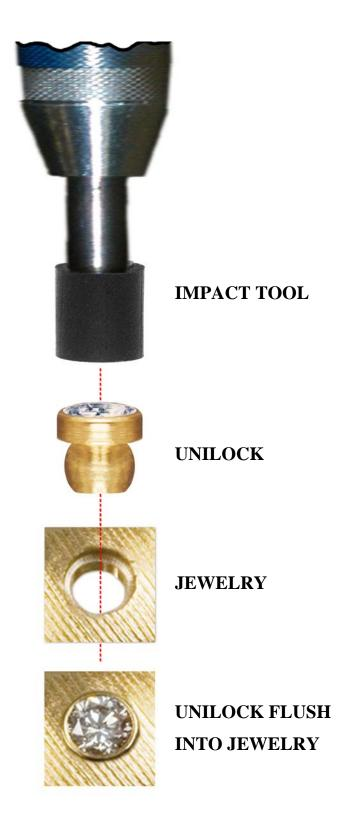




For Depth see Page7

TO ORDER PARTS, SEE PAGE 16

UNILOCK FLUSH INTO STERLING SILVER JEWELRY APPLICATION (3) EASY-SNAP®

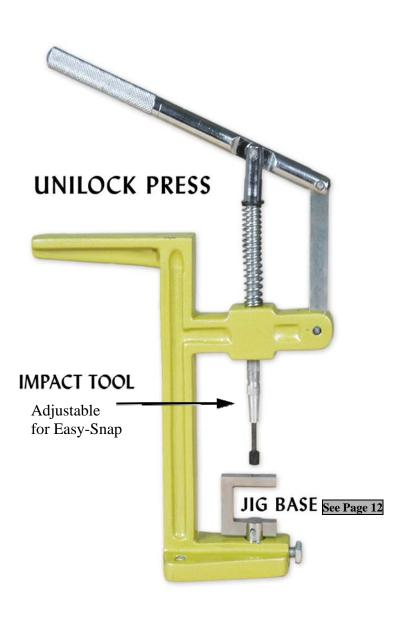


IMPACT TOOL

(MODIFIED AUTOMATIC CENTER PUNCH)



UNILOCK PRESS WITH IMPACT TOOL AND UNIVERSAL JIG BASE









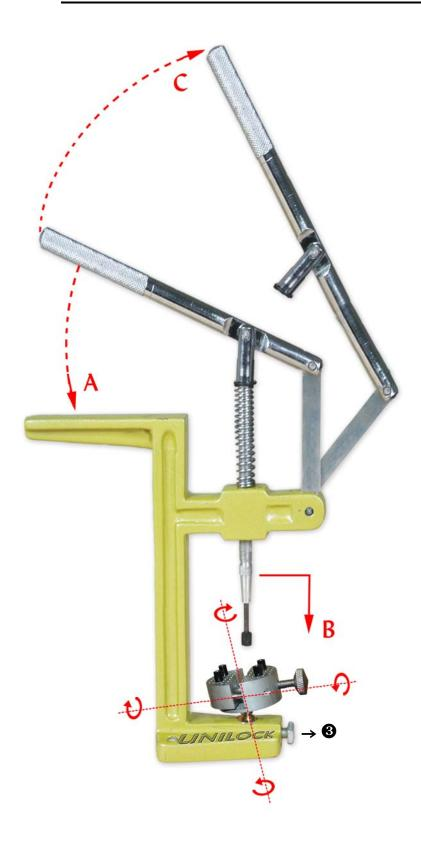
The Unilock Press can be screwed half-way out from the edge of the bench in order to accommodate bangles and other large rounded forms that can rest with their top part over the jig base and the lower part hanging under the press. Jig base supports are needed for this operation.

See next page for a list of jig base supports.

UNIVERSAL JIG BASE WITH SUPPORTS

The Unilock Press with	2.3mm	The <u>Centrino</u> series of four
the Universal Jig Base		inserters is used for irregular
and the different	2.8mm	forms that are supported directly from the bottom (back side of the
supports are designed to	3.7mm	jewelry item.) The <u>Centrino</u>
accommodate many	3.711111	penetrates thru the irregular form until reaching the center of
different jewelry shapes	A	the hole where the Unilock will
with similar ties to the	5.00mm	be set and snapped.
broad spectrum of		The Concave support is used
geometrical forms: Flat,		for round or semi-round forms.
Round, Cylindrical,		The half round support is used
Concave, Converse		for rings and other curved forms.
and Asymmetrical.		The flat disc support is used for
This system can	A	flat forms, stampings, charms,
14.1		link bracelets etc.
adequately cover 80% of the entire		The reference pin is inserted into the top part of the Jig Base as a receiver for the three large
spectrum of shapes.		supports.
For any different jewelry		The Jig Base is U-shaped to
shape not covered,		accommodate the bottom of a
SST will develop the right		ring shank, bracelet or any
support for the customer.		large tube earring.

UNILOCK PRESS FOR EASY-SNAP ® WITH INCLINABLE HOLDER




How to remove the Impact Tool:

- **A** Press the Lever all the way down.
- **B** Hold the bottom shaft of the Impact Tool.
- C Pull the lever handle all the way up and away.
- Now you can Pull the Impact Tool up and out from the press.

How to insert Inclinable Holder:

- 1) Insert Ball into hole in base of press all the way down.
- 2) Adjust Inclination.
- 3) Secure by tightening lock screw clockwise.

INCLINABLE MODIFIED HOLDER FOR UNILOCK PRESS



TO ORDER PARTS, SEE PAGE 16

UNILOCK ORDER SHEET

Month	Birthstone	Gem Size	Unilock Model	Type of Metal	Application	Tube Type	Quantity
January							
February							
March							
April							
May							
June							
July							
August							
September							
October							
November							
December							

Other Gems and Diamonds	Gem Size	Unilock Model	Type of Metal	Application	Tube Type	Quantity

ORDER DELIVERY TIME

Unilock samples are delivered within one week's time as per stock availability.

Orders of Unilock in Sterling Silver are delivered within 3-4 weeks

after customer stones are received.

Orders of Unilock **U160**, **U190**, **U240**, **U290** & **U350** made in 14kt yellow gold are delivered within 3-4 weeks after customer stones are received.

Orders of Unilock **U160**, **U190**, **U240**, **U290** & **U350** of different gold karatages and colors are delivered within 6-8 weeks.

Orders of Unilock **U420**, **U530**, **U630** & **U750** of any karatage and color are subject to minimum quantities and are delivered within 6-8 weeks.

UNILOCK PRODUCTION SUPPORT APPLICATION (3)

AVAILABLE FROM STONE SET TECHNOLOGIES

- 1) The *Unilock Press and Impact Tool* with Universal Jig Base and jig supports Pages 5, 11, 12 are provided to Unilock users at cost. This service is provided only to our customers.
- 2) Unilock Step Drill (two step carbide drill) (USD) page 7
- 3) Center Drill (CD) page 8
- 4) *Impact Tool* page 10
- 5) Impact Tool Urethane tip replacement (IUT) page 10
- 6) Inclinable Modified Holder Parts page 14
 - a) Holder Urethane Protector (MUP)
 - b) Hardened Holder Threaded Ball (MTB)

AVAILABLE DIRECTLY FROM INDIVIDUAL VENDORS

7) *Inclinable Modified Holder* (universal work holder w/pegs) – page 14: Rio Grande #113-089 www.riogrande.com 1.800.545.6566

STONE SET TECHNOLOGIES LLC.

TEL: 954.565.4979 TOLL FREE: 888.201.3586 FAX: 954.565.4931

MAIL: <u>DELIVERIES:</u>

P.O. BOX 48020 3532 N. OCEAN BLVD. 2ND FLOOR

FT. LAUDERDALE, FL 33348 FT. LAUDERDALE, FL 33308

WWW.UNILOCK.US